

IEEE RFIC Symposium 25th Anniversary

a "this of head because hads "because a bits

10424 (Spinars

and the second second second


CONTRACT (2007)

the second secon

RFIC

RFIC Symposium's 25th Anniversary

 In 1997, the IEEE Microwave and Millimeter-Wave Monolithic Circuits (MMWMC) Symposium was turned into the IEEE RFIC Symposium with an expanded focus into silicon-based circuits.
2021 was our 25th symposium and 2022 marks 25 years from our first symposium, coincidentally also held in Denver.



1997 IEEE Radio Frequency Integrated Circuits (RFIC) Symposium

Denver, CO - June 8-11, 1997

Happy Anniversary, RFIC!!



2022 IEEE Radio Frequency Integrated Circuits Symposium Denver, Colorado, USA 19–21 June 2022





First RFIC Symposium in 1997



Message in Printed Digest from 1997 General Chair, Louis C.T. Liu

On behalf of the Steering Committee, I would like to welcome you to the 1997 IEEE Radio Frequency Integrated Circuits (RFIC) Symposium. This new and exciting Symposium expands from our previous Microwave & Millimeter-wave Monolithic Circuits (MMWMC) Symposium. The MMWMC Symposium was created in 1982 to provide focused forum for emerging MMIC technology. For the past 15 years, this Symposium encouraged the rapid advancement of the technology and facilitated its application in DoD and commercial systems. Today, approximately half of all papers presented during Microwave Week are related to the monolithic technology. We are very pleased that the MMWMC Symposium has served our society and membership well and has made significant impact on our technology development.

After observing the technology and business changes in the wireless industry and the high-volume production community, the Steering Committee began to implement the re-focus of the Symposium two years ago. The feedback we received from previous attendees and our membership is that there is a need for more emphasis on Si and GaAs RFICs for commercial applications. With all of this input taken into account, we decided to expand the MMWMC Symposium in several ways: to cover both Si ad GaAs technology instead of GaAs only, to provide the high volume and low-cost technique emphasis, and to include both R&D and production development.

To reflect this expansion of the Symposium's scope, we changed the symposium name to Radio Frequency Integrated Circuits (RFIC) Symposium. We expect to bring you the newest developments in highly integrated ICs; ICs for wireless communications, GPS and automotive radars; Si bipolar, CMOS, BiCMOS and GaAs design techniques; design for manufacturability and RFIC packaging.

This is the first year of the RFIC Symposium. I hope that you will hear the presentations of many interesting papers and learn new technology from the technical sessions, Sunday Workshop and Monday Panel Session. I also hope that you will meet many new friends. To ensure the continued success of the symposium, I would like to receive your feedback on areas that we can improve. If you like this Symposium, please tell your colleagues and invite them to attend and submit a paper. I look forward to seeing you in Denver.



RFIC Symposium's Beginnings

Background: The predecessor to RFIC conference was MMWMC. This conference attendees and papers presented were mostly from defense-related institutions, DOD, NRL, etc. I have been a member of the TPC/steering committee of this conference since late 1980. As the DOD funding decreased, the paper submissions and attendance decreased year over year. The attendance number was stagnant around 400 for several years.

I personally was researching/publishing in low power RFIC circuits (based on GaAs , InP etc.) At the same time, I have been monitoring the advancement of Silicon technologies. Silicon IC designers started moving from digital/analog designs to RF IC designs and their paper submissions were mostly to ISSSC. The number of silicon RF papers were increasing in ISSSC over the years. This bothered me since I considered MTT was the home of RF, microwave, and mmWave. The word 'monolithic' was not as impactful as integrated circuits.



Vijay Nair

Since I was slated to be the TPC chair in 1997, I made a presentation to 1996 ADCOM proposing to change the name and focus on RF integrated circuits. The presentation included the data showing the decreasing numbers in papers/attendance to MMWMC and increasing submissions of RF IC papers to ISSCC. I argued that this area should be under the MTT Charter. The time was ripe and if we did not act, we were likely to lose it forever. There were discussions on pros and cons and about merging to IMS to have just one conference. I again pointed out that Silicon designers usually do not submit papers to IMS since it has NO focus on RF silicon ICs. If merged with IMS, it would lose the focus on this emerging technology.

ADCOM approved to change of focus and the name in June 1996 meeting. For me RFIC name made the most sense.

The Launch of RFIC : Since I was the only one in the steering committee from a commercial company (Motorola), I took the lead in this new endeavor. Dr. Mahesh Kumar and Dr. Luis Lu were from DOD related companies. I invited a few RFIC leaders like Sayfe Kiaei and Natalino Camilleri to join the TPC/steering committee. Louis designed the RFIC Logo. We solicited a few invited speakers from the RFIC field who did not attend IMS. We aggressively pushed the RFIC call for papers to technologists beyond the usual database IMS had. The positive response we received was astonishing! The attendance doubled in 1997 (from 350 or so in 1996 to over 700 in 1997).

The 'rest is history': In my opinion, this conference has been a huge success! It attracted more RFICs designers to participate and present papers at this conference. Lot of commercial companies from US and abroad started participating in the conference and in the exhibits. I thank the steering committee from 1997 to the present for making this conference an excellent one.



About the Name and Logo

Who came up with the acronym for RFIC?

"I made a presentation to 1996 ADCOM proposing to change the name and focus on RF integrated circuits. ADCOM approved to change the focus and the name in June 1996. The word 'monolithic' was not as impactful as 'integrated circuits. For me, the RFIC name made the most sense." [Vijay Nair]

"The 'RFIC' division was started at Motorola in 1990. People like Vijay and Lovelace were on the committee when the change was made, and this is why I attribute the name to come from Motorola." [Natalino Camilleri]

What was the thought process in designing the original RFIC logo?

"We wanted the new RFIC logo to reflect the expanded RFIC technology. A logo that was simple, eye catching, easy to remember, and easy to use in stationeries. After a few iterations, the final logo had the following:

- The EM wave is a connector for all frequency bands
- Used our traditional blue background, and with the white lines to have a strong contrast so that it was easy to be recognized afar.
- The straight rectangle lines around the waves show the precision of engineering required in this technology."

[Louis C.T. Liu]



Vijay Nair





Louis Liu



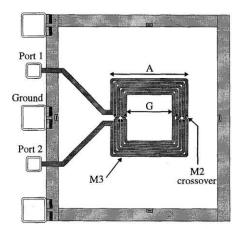
When Did RFIC "Take Off"?

Silicon transformation to RF? When did that get traction? Was this related to when spiral inductors had Q-factor>1 and were reproducible?

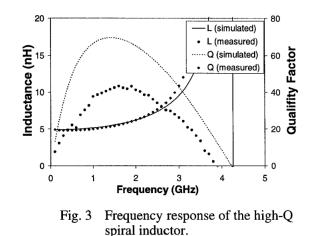
"Starting in the late 90's and early 2000's. In my view, there was a transition away from GaAs to Si, largely driven by lower cost and higher levels of integration." [Joe Staudinger]

"In 1990 both Motorola and Bell-Labs-Agere had inductors on silicon working in RFICs. With regular 1 to 2um metal you could get Q of 5. When the University papers came in they sent a barrage of inductor papers. The people in industry never thought you can publish a paper about a spiral inductor. At the time the GaAs people argued that the inductors on Silicon were bad because of the substrate and not the metal. The shift to thick metal came when Steven Dow (friend of David Lovelace) from Motorola proposed using 25um Bump metal to make inductors, and was the first to achieve a Q of 20. The rest is history and the CMOS foundries started offering top thick metal." [Natalino Camilleri]

"When the spiral inductor on silicon can achieve a reasonable Q to make the circuits work, it took off. When I was a graduate student at UCLA working for Prof. Itoh (early 1990s), I helped a student from Prof. Abidi's group to design and simulate their spiral inductor on silicon. When I started working on silicon RFIC, the key focus was also the on-chip inductor, trying to push for high Q to replace off-chip inductors. I published a paper at the 1998 RFIC Symposium, reporting Q reaching 37.5 at 1 GHz on high resistivity silicon substrate (a proprietary substrate made in Bell Labs). Many RFIC designers who came from analog IC background said the ability to have on-chip inductors changed the way they designed circuits and enabled them to get into 'RF'. [Jenshan Lin]



From: M. Danesh, RFIC 1998.



¹

From: J. Lin, RFIC 1998.



Historical Accounts from Senior Chairs

What are some of the key highlight benchmarks that RFIC has contributed throughout the 25 years?

"Innovation is incremental, and it is difficult to get big shifts. The one major shift that I remember was the move from BiCMOS to just CMOS. The IBM-ADI (Jim Moniz- Christian Kermarrec) guys were pushing BICMOS. BiCMOS was also big at Motorola, Rockwell-Conexant-Skyworks, Agere, Siemens, etc. We had several lunch Panel sessions arguing about BiCMOS vs. CMOS, Christian Kermarrec from ADI was a proponent of BiCMOS for 10 years. Then I invited him to a Plenary session in 2002 and he made a switch and told everyone "BiCMOS is over, CMOS wins" You can do the same thing in CMOS cheaper and more integrated." [Natilino Camilleri]

"I would say that around 1997 was a transition from largely military / DoD to more emphasis on commercial. The MMWMC was largely focused on GaAs technology with strong connection to DoD and military apps. At that time, cellular was still very young, but gaining papers. The trend continues to this day where nearly all the papers are commercial and/or academic, and [have migrated] from III-V to Si based content. Cellular (both handset and infrastructure) were strong drivers in the directional change to RFIC." [Joe Staudinger]

"I think we can use LNA noise figure, VCO phase noise, PA output power, PAE, etc. as benchmarks to show how the RFIC key performance parameters had been improved over the years. Certainly, those numbers depend on frequencies. Another simple benchmark is the highest operating frequency of RFIC that eventually got into THz range, which I used in my lecture to tell students that RF covers THz and RFIC covers THz IC." [Jenshan Lin]



Natalino Camilleri



Joe Staudinger



Jenshan Lin



Paths to Success

"RFIC was successful because of all the growth in the cellular business, all the early pioneers came from the cellular business, all the TPC members were from companies in the business. Back then, companies actually paid their employees to publish. RFIC Symp. was the hotbed of RFIC innovation exchange. As the industry became more competitive, people from industry started getting sensitive with the information and some papers were like data sheets. The committee did not like this and then more people from academia were invited because they were able to speak more freely." [Natalino Camilleri]



This y S)."

Larry Kushner



Louis Liu

"Another aspect to RFIC's success was moving the TPC meeting to being co-located with ISSCC. This engaged more members of the SSCC into RFIC. The RFIC Symposium is unique in that it is the only conference to bridge both the solid-state circuits and microwave theory societies (SSCS and MTTS)." [Larry Kushner]

"The rapid development and application of the IC technology in the past 25 years has greatly impacted our lives in a way that we never could have imagined. The RFIC Symposium has provided an important forum in facilitating this change. It is so gratifying to see many of our colleagues have been thriving in both the technology development and business successes in RFIC-related fields." [Louis Liu]

RFIC

RFIC Committees in the Early Years

1997 – The first RFIC Steering Committee



Back row: I. Bahl, J. Schellenberg, E. Cohen, M. Calcatera, E. Strid, H.-C. Huang, D. Williams Front row: R. Kagiwada, F. Ali, V. Nair, L. Liu, C. Kermarrec, M. Kumar, T. Tokumitsu

2002 – Steering Committee




Back row: E. Reese, L. Boglione, D. Lovelace, K. Ashby, S. Lloyd Middle row: N. Camilleria, R. Kagiwada, F. Ali, S. Kiaei, J. Staudinger Front row:, V. Nair, L. Liu, M. Kumar, T. Quach, J. Lin

1998 – Technical Program Committee



Back row: M. Ravel, A. Adar, R. Kagiwada, L. Liu, M. Kumar, J. Mandal, F. Ali, C. Kermarrec. S. Kiaei , T. Tewksbury, V. Nair Front row: N. Camilleri, I. Bahl, E. Cohen, T. Tokumitsu, L. Larson, J.Moniz, D. Lovelace, H.-C. Huang

2001 – Technical Program Committee



Back row: K. Ashby, S. Lloyd, S. Heinan, Y. Deval, D. Lovelace, K. Kobayashi, N. Camilleria, B. Thompson Front row: S. Kiaei, R. Kagiwada, L. Liu, J. Staudinger, A. Jerng, J. Mondal, A. Gupta, F. Ali, V. Nair Not shown: D. Allstot, T. Cho, J. Choma, S. Embabi, I. Galton, R. Harjani, B. Kohn, M. Kumar, D. Ngo



Today's RFIC Symposium in 2022

Message from 2022 General Chair and TPC Chairs

The IEEE RFIC Symposium (RFIC) is the premier annual forum focused exclusively on presenting the latest research results in radio frequency (RF), mmWave, and wireless integrated circuits. RFIC is part of the International Microwave Symposium Week, the world's largest RF & microwave technical convention.



Osama Shana'a Donald Lie 2022 General Chair 2022 TPC C

Donald Lie and Danilo Manstretta air 2022 TPC Chair and Vice-Chair

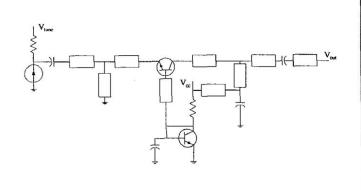
We are excited to see a very healthy RFIC paper submission this year, which has rebounded back to the pre-pandemic era level and with a 47% increase from 2021. The technical papers will be presented through parallel sessions. Our sessions include topics spanning from highly integrated wireless systems-on-chip and low-power radios to detailed publications on new power amplifiers, voltage-controlled oscillators, and front-end circuitry. As the 5G market heats up, increasingly more mmWave content is being published at RFIC, as well as sub-THz papers targeting future 6G.

TODAY, the RFIC Symposium has an expanded scope that includes RF Systems and Applications related to novel applications of RFICs at the systems level. This reflects the fact that more research challenges are being addressed at higher levels through new architectures, new usage models, new calibration techniques, and new integration approaches.

This is represented by our rich technical paper sessions, 13 workshops and one technical lecture that cover a wide range of advanced topics in RFIC technology, including: digitally intensive PAs and transmitters; mmWave and THz systems for imaging, spectroscopy and radar; wideband and high efficiency mm-Wave CMOS PA Design for 5G; human-body communications; recent developments in sub-6 GHz PAs and front-end modules; mmWave design challenges and solutions for 6G; wireless proximity communication; toward Tbps optical and wireline transceivers; system design for advanced radios; advanced interference mitigation; large-scale antenna arrays; micro and nano technologies challenges for 6G; and emerging cryogenic techniques for quantum information processing.

On behalf of the RFIC Steering and Executive Committees, we welcome you to join us at the 2022 RFIC Symposium in Denver Colorado. Please visit the RFIC 2022 website (<u>http://rfic-ieee.org/</u>) for more details and updates.

RFIC Symposium VCOs: Then and Now



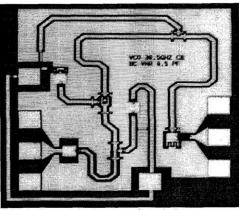
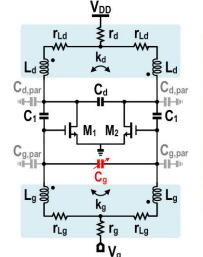



Fig. 5: Photograph of common base design





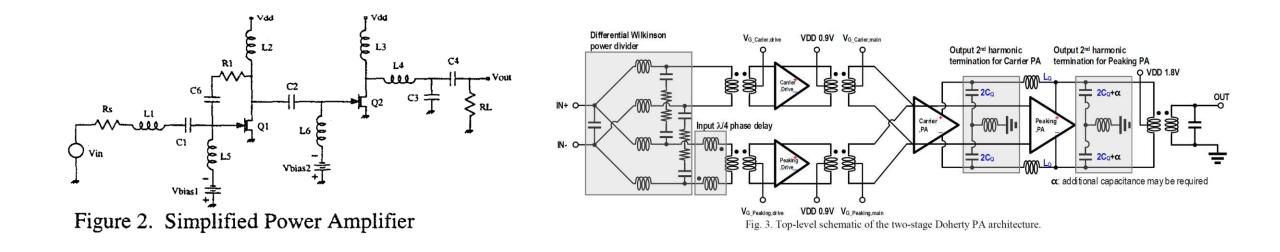
 1997 – Low phase noise Ka-band VCOs using InGaP/GaAs HBTs and coplanar waveguide

[Heins et al., RFIC 1997]

 2020 – A 24.5-to-28.3GHz Multi-LC-Tank Fully-Differential VCO

[Guo et al., RFIC 2020]

RFIC Symposium PAs: Then and Now



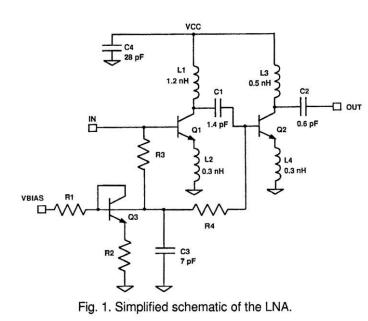
 1998 – A 3.4 V, 1 watt cellular DAMPS GaAs MESFET power amplifier with 50% efficiency

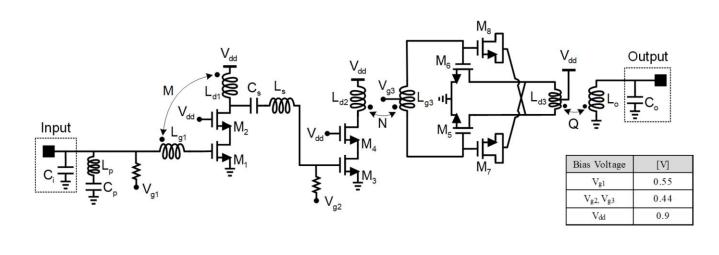
[Taylor, RFIC 1998]

 2021 – A 24.5–29.5GHz Broadband Parallel-to-Series Combined Compact Doherty Power Amplifier in 28-nm Bulk CMOS for 5G Applications

[Kim et al., RFIC 2021]

RFIC Symposium LNAs: Then and Now





 1997 – A 5.8-GHz 1-V low-noise amplifier in SiGe bipolar technology

[Soyuer et al., RFIC 1997]

 2021 – A 22.2-43 GHz Gate-Drain Mutually Induced Feedback Low Noise Amplifier in 28-nm CMOS

[Ershadi et al., RFIC 2021]

RFIC Symposium Transceivers: Then and Now

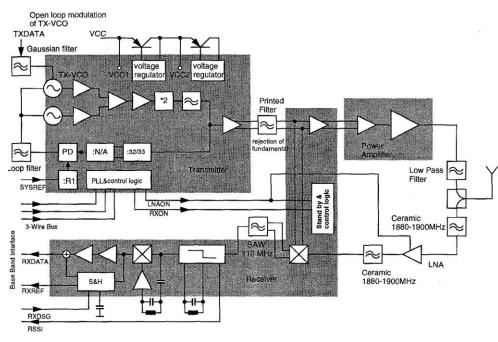


Figure 1: DECT radio block diagram of the 2nd generation chip set.

 1997 – An integrated bipolar transmitter for DECT

[Heinen et al., RFIC 1997]

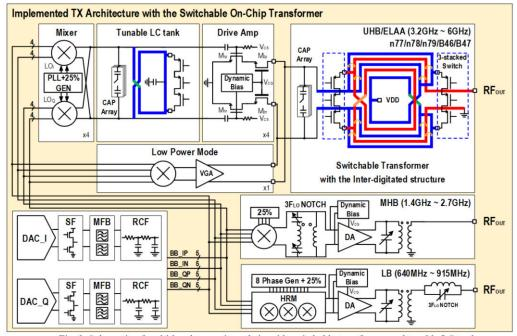


Fig. 2. Schematic of multi-band transmitter chain with switchable transformer and tunable LC-tank

 2021 – A Sub-6GHz 5G New Radio Multi-Band Transmitter with a Switchable Transformer in 14nm FinFET CMOS

[Jung et al., RFIC 2021]

RFIC Symposium mmWave: Then and Now

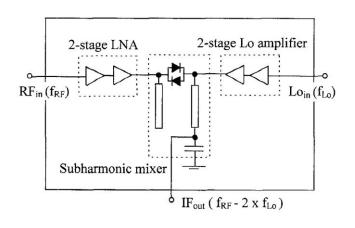



Fig.3 Block diagram of Receiver MMIC

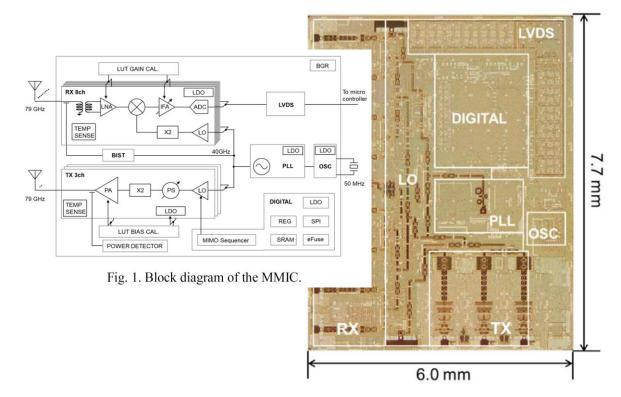


(2.3mm x 0.84mm)

Fig.6 Receiver MMIC

 1997 – A V-band GaAs MMIC chip set on a highly reliable WSi/Au refractory gate process

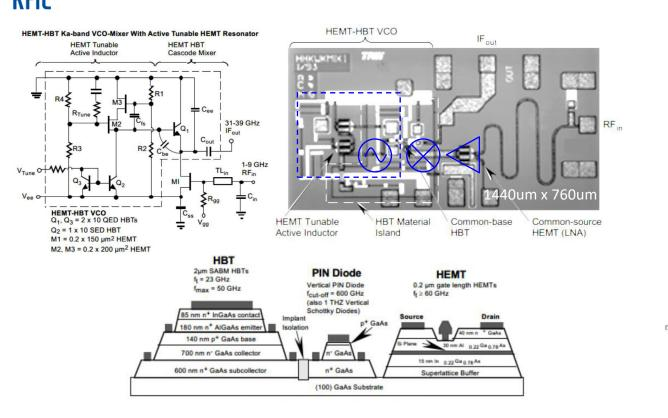
[Mizoe et al., 1997 RFIC]



 2021 – A 77 GHz 8Rx3Tx transceiver for 250 m long range automotive radar in 40 nm CMOS technology

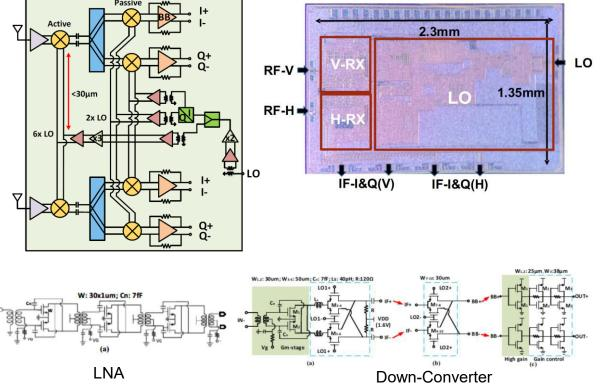
[Usugi et al., 2020 RFIC]

RFIC Symposium mmWave: Then and Now



 1997 – A <u>Monolithically Integrated</u> GaAs HBT and HEMT Multi-Function mmWave RFIC

[K.W. Kobayashi et al., 1997 RFIC]




 2021 – A 22nm FDSOI 2-Channel G-band Multi-Function Receiver RFIC

[C. Wang and G. Rebeiz, 2021 RFIC]

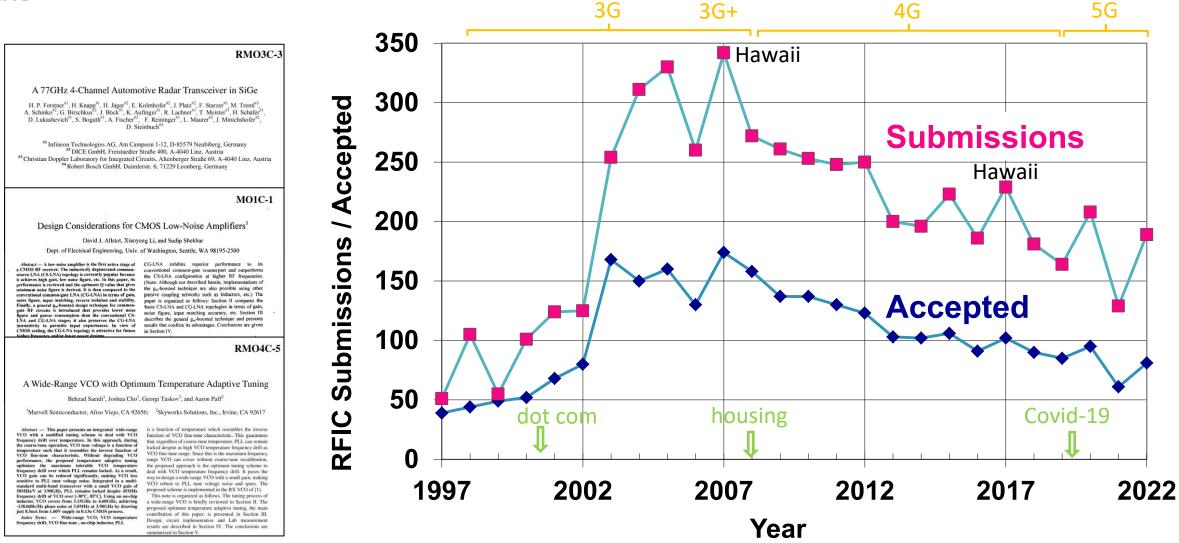
RFIC

RFIC Symposium General Chairs





Papers Submissions from 1997 to 2022





Top Papers By Citation and By Year

1997: M. Soyuer, J. Plouchart, H. Ainspan and J. Burghartz, "A 5.8-GHz 1-V low-noise amplifier in SiGe bipolar technology".	Sub 6GHz
998: M. Danesh, J. R. Long, R. A. Hadaway and D. L. Harame, "A Q-factor enhancement technique for MMIC inductors".	
1999: D. L. Ingram <i>et al.,</i> "A 427 mW, 20% compact W-band InP HEMT MMIC power amplifier".	5G and Ka-band
2000: J Plouchart, H. Ainspan, M. Soyuer and A. Ruehli, "A fully-monolithic SiGe differential voltage-controlled oscillator for 5 GHz wireless applications".	V-band and W-band
2001: R. Lucero, W. Qutteneh, A. Pavio, D. Meyers and J. Estes, "Design of an LTCC switch diplexer front-end module for GSM/DCS/PCS applications".	Above 100 GHz
2002: T. Fowler, et al., "Efficiency improvement techniques at low power levels for linear CDMA and WCDMA power amplifiers".	
2003: A. K. Ezzeddine and H. C. Huang, "The high voltage/high power FET (HiVP)".	
2004: D. J. Allstot, Xiaoyong Li and S. Shekhar, "Design considerations for CMOS low-noise amplifiers".	
2005: P. Cruise <i>et al.,</i> "A digital-to-RF-amplitude converter for GSM/GPRS/EDGE in 90-nm digital CMOS".	
2006: T. Yao, M. Gordon, K. Yau, M. T. Yang and S. P. Voinigescu, "60-GHz PA and LNA in 90-nm RF-CMOS".	
2007: N. Tran, B. Lee and JW. Lee, "Development of Long-Range UHF-band RFID Tag chip Using Schottky Diodes in Standard CMOS Technology".	
2008: H. P. Forstner <i>et al.,</i> "A 77GHz 4-channel automotive radar transceiver in SiGe".	
2009: M. Tsai and A. Natarajan, "60GHz passive and active RF-path phase shifters in silicon".	
2010: A. Ghaffari, E. A. M. Klumperink and B. Nauta, "A differential 4-path highly linear widely tunable on-chip band-pass filter".	
2011: H. Sherry <i>et al.,</i> "Lens-integrated THz imaging arrays in 65nm CMOS technologies".	
2012: H. Knapp <i>et al.,</i> "Three-channel 77 GHz automotive radar transmitter in plastic package".	
2013: A. Valdes-Garcia et al., "A fully-integrated dual-polarization 16-element W-band phased-array transceiver in SiGe BiCMOS".	
2014: Y. Yang, S. Zihir, H. Lin, O. Inac, W. Shin and G. M. Rebeiz, "A 155 GHz 20 Gbit/s QPSK transceiver in 45nm CMOS".	
2015: S. Shahramian, M. J. Holyoak and Y. Baeyens, "A 16-element W-band phased array transceiver chipset with flip-chip PCB integrated antennas for mult	ti-gigabit data links".
2016: Y. Tousi and A. Valdes-Garcia, "A Ka-band digitally-controlled phase shifter with sub-degree phase precision".	
2017: K. Kibaroglu, M. Sayginer and G. M. Rebeiz, "An ultra low-cost 32-element 28 GHz phased-array transceiver with 41 dBm EIRP and 1.0–1.6 Gbps 16-QA	AM link at 300m".
2018: S. N. Ong <i>et al.,</i> "A 22nm FDSOI Technology Optimized for RF/mmWave Applications".	
2019: A. G. Roy <i>et al.,</i> "A 37-40 GHz Phased Array Front-end with Dual Polarization for 5G MIMO Beamforming Applications".	
2020: A. Singh <i>et al.</i> , "A D-Band Radio-on-Glass Module for Spectrally-Efficient and Low-Cost Wireless Backhaul".	



RFIC Symp. Top 10 Papers (sorted by paper citations)

1. H. P. Forstner *et al.*, "A 77GHz 4-channel automotive radar transceiver in SiGe," 2008.

2. D. J. Allstot, X. Li and S. Shekhar, "Design considerations for CMOS low-noise amplifiers," 2004.

3. A. K. Ezzeddine and H. C. Huang, "The high voltage/high power FET (HiVP)," 2003.

4. T. Yao, M. Gordon, K. Yau, M. T. Yang and S. P. Voinigescu, "60-GHz PA and LNA in 90-nm RF-CMOS," 2006.

5. P. Cruise *et al.*, "A digital-to-RF-amplitude converter for GSM/GPRS/EDGE in 90-nm digital CMOS," 2005.

6. U. R. Pfeiffer, S. K. Reynolds and B. A. Floyd, "A 77 GHz SiGe power amplifier for ... automotive radar systems," 2004.

7. R.-C. Liu, K.-L. Deng and H. Wang, "A 0.6-22-GHz broadband CMOS distributed amplifier," 2003.

8. T. Fowler, et al., "Efficiency improvement techniques at low power levels for linear CDMA and WCDMA power amplifiers," 2002.

9. S. Emami, C. H. Doan, A. M. Niknejad and R. W. Brodersen, "A 60-GHz down-converting CMOS single-gate mixer," 2005.

10. N. Tran, B. Lee and J. -W. Lee, "Development of long-range UHF-band RFID tag chip using Schottky diodes ...," 2007.

Sub 6GHz

5G and Ka-band

V-band and W-band

Above 100 GHz

RFIC Symp. Top 10 Papers (sorted by full text views)

1. B. Saeidi, J. Cho, G. Taskov and A. Paff, "A wide-range VCO with optimum temperature adaptive tuning," 2010.

2. H. -T. Kim *et al.*, "A 28GHz CMOS direct conversion transceiver with packaged antenna arrays for 5G cellular system," 2017.

3. D. J. Allstot, Xiaoyong Li and S. Shekhar, "Design considerations for CMOS low-noise amplifiers," 2004.

4. Y. Tousi and A. Valdes-Garcia, "A Ka-band digitally-controlled phase shifter with sub-degree phase precision," 2016.

5. M. Tsai and A. Natarajan, "60GHz passive and active RF-path phase shifters in silicon," 2009.

6. K. Kibaroglu, M. Sayginer and G. M. Rebeiz, "An ultra low-cost 32-element 28 GHz phased-array transceiver...," 2017.

7. Y. Zhang and P. Reynaert, "A high-efficiency linear power amplifier for 28GHz mobile communications in 40nm CMOS," 2017.

8. T. Lee and S. Lee, "Modeling of SOI FET for RF switch applications," 2010.

9. Y. Zhou, G. Huang, S. Nam and B.-S. Kim, "A novel wide-band envelope detector," 2008.

10. C. Jeong, D. Choi and C. Yoo, "A fast AFC scheme for phase-locked loop (PLL) frequency synthesizer," 2009.



Recent Best Industry Paper Awards

2021:	Guillaume Tochou,	A Fully-Digital 0.1-to-27Mb/s ULV 450MHz Transmitter with Sub-100µW Power Consumption	
ST Micro.	et al.	for Body-Coupled Communication in 28nm FD-SOI CMOS	
2020: Nokia Bell Labs	Amit Singh, et al.	A D-Band Radio-on-Glass Module for Spectrally-Efficient and Low-Cost Wireless Backhaul	
2019:	Renzhi Liu,	An 802.11ba-Based, -92.6dBm-Sensitivity, Blocker Tolerant 495µW Wake-up Radio Fully	
Intel Corp.	et al.	Integrated with Wi-Fi Transceiver	
2018: Silvers IMA AB	Erik Öjefors, et al.	A 57-71 GHz Beamforming SiGe Transceiver for 802.11ad-Based Fixed Wireless Access	
2017:	Hong-Teuk Kim,	A 28GHz CMOS Direct Conversion Transceiver with Packaged Antenna Arrays for 5G Cellular	
LG Electronics	et al.	Systems	
2016:	Jan van Sinderen	A Wideband Single-PLL RF Receiver for Simultaneous Multi-band and Multi-channel Digital	
NXP Semi.	and Bernard Burdiek	Car Radio Reception	
2015: Bell Labs, Alcatel-Lucent	S. Shahramian, M.J. Holyoak, Y. Baeyens	A 16-Element W-Band Phased Array Transceiver Chipset with Flip-Chip PCB Integrated Antennas for Multi-Gigabit Data Links	



Recent Best Student Paper Awards

2021: MIT and Boston U.	Muhammad Ibrahim et al., and Profs. Chandrakasan and Han	A 0.31THz CMOS Uniform Circular Antenna Array Enabling Generation-Detection of Waves with Orbital-Angular Momentum	
2020: U. Penn	Han Hao, et al., And Prof. Van der Spiegel	A Hybrid-Integrated Artificial Mechanoreceptor in 180nm CMOS	
2019: Tokyo Tech	Y. Wang, et al., and Prof. Okada	39GHz 64-Element Phased-Array CMOS Transceiver with Built-in Calibration for Large-Array 5G NR	
2018: Columbia U.	Aravind Nagulu and Prof. Krishnaswamy	Fully-Integrated Non-Magnetic 180nm SOI Circulator with >1W P1dB, >+50dBm IIP3 and High Isolation Across 1.85 VSWR	
2017: Delft U. Tech.	Mohammadreza Mehrpoo and Prof. de Vreede	A Wideband Linear Direct Digital RF Modulator using Harmonic Rejection and I/Q-Interleaving RF DACs	
2016: UC San Diego	Voravit Vorapipat and Prof. Asbeck	A Wideband Voltage Mode Doherty Power Amplifier	
2015: Columbia U.	Tolga Dinc and Prof. Krishnaswamy	A 60 GHz same-channel full-duplex CMOS transceiver and link based on reconfigurable polarization- based antenna cancellation	
2014: Georgia Tech.	Song Hu and Prof. Wang	A +27.3dBm Transformer-Based Digital Doherty Polar Power Amplifier Fully Integrated in Bulk CMOS	



Prolific RFIC Authors (1997-2021)

- 1. Gabriel M. Rebeiz (49)
- T2. Ali M. Niknejad (36)
- T2. Lawrence Larson (36)
- 4. Joy Laskar (30)
- 5. Huei Wang (27)
- 6. Ali Hajimiri (23)
- T7. Andreia Cathelin (21)
- T7. Hossein Hashemi (21)
- T7. Songcheol Hong (21)
- T7. John R. Long (21)
- T7. Patrick Reynaert (21)
- T7. Robert Weigel (21)
- 13. Harish Krishnaswamy (20)

Tina Quach Award

RFIC



- Tina Quach was the RFIC Technical Program Chair in 2008 and the General Chair in 2009.
- She passed away on 15 July 2014.
- Tina was a dedicated IEEE and MTT-S volunteer, and a life member of the Honor Society of Phi Kappa Phi.
- She was one of the founding members of IEEE RFIC Symposium and started working as part of the technical program committee in 2000.
- Tina continued to remain involved with the RFIC organization as an Executive Committee Member and as a conference organizer from 2011 to 2013.

The RFIC Service Award was given to a recipient in recognition of their extraordinary contributions to the growth and success of the Radio Frequency Integrated Circuits (RFIC) Symposium. In 2015 the RFIC Executive committee renamed the award after the late Tina Quach whose dedicated contributions to RFIC exemplifies the true spirit of the award.

https://ieeexplore.ieee.org/stamp/stamp.jsp?arnumber=6954485)



Tina Quach and Service Awardees





RFIC Symposiums Through The Years



RFIC Symposiums Through The Years



RFIC Symposiums Through The Years





Future Directions and Thank You

- The RF Integrated Circuit landscape will continue to shift over the next 25 years, and there will remain numerous opportunities to create new circuits, invent new techniques, launch new products and companies, educate new students, and meet new friends.
- The IEEE RFIC Symposium will continue to explore this frontier and we hope you will continue to participate at this event as authors, presenters, volunteers, and attendees.
- Thank you to our community for your support over the past 25 years. A big thanks to our sponsoring societies (MTTS, SSCS, EDS), the IMS, and their many employees and volunteers for their continued support.

—IEEE RFIC Symposium past general chairs

